Montgomery College

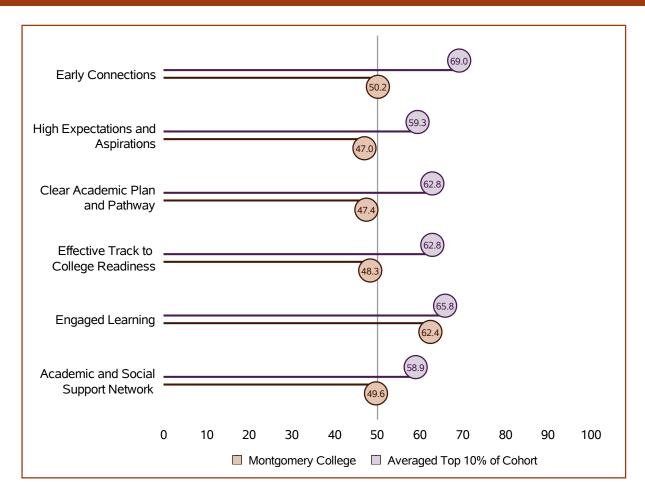
SENSE 2020 Executive Summary of Results



Center for Community College Student Engagement



Standardized Benchmark Scores



The *SENSE* benchmarks are groups of conceptually related survey items that address key areas of student engagement. The six benchmarks denote areas that educational research has shown to be important to students' early college experiences and educational outcomes. Therefore, they provide colleges with a useful starting point for looking at institutional results and allow colleges to gauge and monitor their performance in areas that are central to their work. In addition, participating colleges have the opportunity to make appropriate and useful comparisons between their performance and that of groups of other colleges.

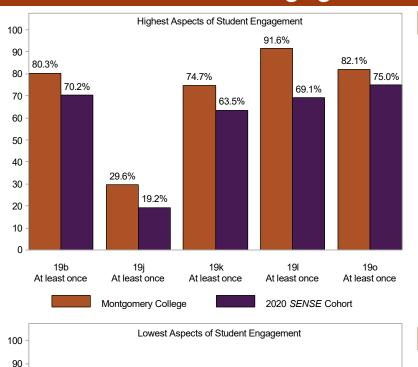
Performing as well as the national average or a peer-group average may be a reasonable initial aspiration, but it is important to recognize that these averages are sometimes unacceptably low. Aspiring to match and then exceed high-performance targets is the stronger strategy.

Therefore, provided above is a comparison of your college's standardized benchmark scores with the averaged benchmark scores from the top 10% of the current three-year cohort.

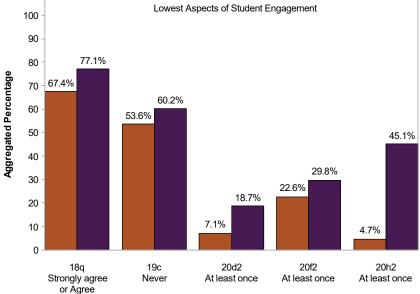
For further information about *SENSE* benchmarks and how they are computed, please visit <u>www.cccse.org</u>.

Note: Benchmark scores are standardized to have a mean of 50 and a standard deviation of 25 across all respondents.

Highest and Lowest Aspects of Student Engagement



Student Engagement	
ltem	Benchmark
19b. Frequency: Prepared at least two drafts of a paper or assignment before turning it in	Engaged Learning
19j. Frequency: Participated in a student-initiated study group outside of class	Engaged Learning
19k. Frequency: Used an electronic tool to communicate with another student about coursework	Engaged Learning
19I. Frequency: Used an electronic tool to communicate with an instructor about coursework	Engaged Learning
19o. Frequency: Received prompt written or oral feedback from instructors on your performance	Engaged Learning
16 a	Developments



Item Benchmark 18q. At least one other student Academic & Social Support whom I did not previously know Network learned my name 19c. Frequency: Turned in an High assignment late Expectations & Aspirations 20d2. Frequency: Used Engaged face-to-face tutoring Learning 20f2. Frequency: Used writing. Engaged math, or other skill lab Learning 20h2. Frequency: Used computer Engaged lab Learning

One way to dig more deeply into benchmark scores is to analyze those items that contribute to the overall benchmark score. This section features the five items across all benchmarks (excluding those for which means are not calculated) on which the college scored highest and the five items on which the college scored lowest relative to the 2020 SENSE Cohort. It is important to note that some colleges' highest mean scores may be lower than the cohort mean, and conversely, some colleges' lowest mean scores may be higher than the cohort mean.

While examining these data, keep in mind that the selected items may not be those that are most closely aligned with the college's goals; thus, it is important to review all institutional reports on the SENSE online reporting system at www.cccse.org.

Notes:

Aggregated Percentage

For Item(s) 18, strongly agree and agree responses are combined.

For Item(s) 19, except 19c, 19d, 19f, and 19s, once, two or three times, and four or more times responses are combined.

never doing the activities described in For Item(s) 19c, d, f, and s, responses have been reversed. The frequency displayed is the percentage of students who report the items

For Item(s) 20, once, two or three times, and four or more times responses are combined.



Center for Community College Student Engagement

Program in Higher Education Leadership Department of Educational Leadership and Policy College of Education The University of Texas at Austin 3316 Grandview Street Austin, TX 78705

512-471-6807

info@cccse.org www.cccse.org