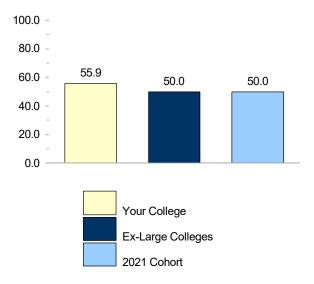
Comparison Group: Extra-Large Colleges in the 2021 Cohort\*

#### [Weighted]

	Your College	Ex-Large	Colleges	2021	Cohort
Benchmark	Score	Score	Difference	Score	Difference
Active and Collaborative Learning	55.9	50.0	5.9	50.0	5.9
Student Effort	55.4	51.0	4.4	50.0	5.4
Academic Challenge	53.4	50.2	3.2	50.0	3.4
Student-Faculty Interaction	55.0	48.2	6.8	50.0	5.0
Support for Learners	56.2	49.1	7.1	50.0	6.2

\* The comparison group and cohort columns on this page INCLUDE your college.

[Weighted] Active and Collaborative Learning (ACTCOLL)



\* The comparison group and cohort bars on this page INCLUDE your college.

Comparison Group: Extra-Large Colleges in the 2021 Cohort\*

#### [Weighted]

Active and Collaborative Learning (ACTCOLL)

		Your College	Ex-Large Colleges		2021 C	ohort
Item	Variable	Mean	Mean	Effect Size**	Mean	Effect Size**
Item 4: In your experiences at this college during the current academic year, ab	out how often have yo	ou done each c	of the following	?		
1 = Never, 2 = Sometimes , 3 = Often , 4 = Very often						
4a. Asked questions in class or contributed to class discussions [ACTCOLL]	CLQUEST	2.99	2.88		2.92	
4b. Made a class presentation [ACTCOLL]	CLPRESEN	2.25	2.06		2.05	0.21**
4f. Worked with other students on projects during class [ACTCOLL]	CLASSGRP	2.51	2.28	0.23**	2.28	0.23**
4g. Worked with classmates outside of class to prepare class assignments [ACTCOLL]	OCCGRP	2.04	1.84	0.22**	1.82	0.23**
4h. Tutored or taught other students (paid or voluntary) [ACTCOLL]	TUTOR	1.45	1.32		1.33	
4i. Participated in a community-based project (service-learning activity) as part of a regular course [ACTCOLL]	PARTICCBP	1.40	1.31		1.33	
4q. Discussed ideas from your readings or classes with others outside of class (students, family members, co-workers, etc.) [ACTCOLL]	OOCIDEAS	2.48	2.48		2.48	

 $\ast$  The comparison group and cohort columns on this page EXCLUDE your college.

\*\* T-test: 2-tailed

**2021 Benchmark Frequency Distributions - Main Survey** Comparison Group: Extra-Large Colleges in the 2021 Cohort\*

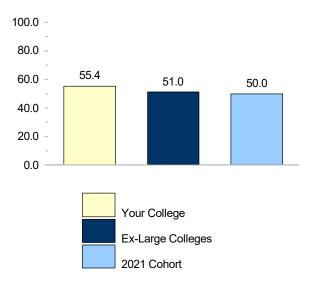
[Weighted]

Active and Collaborative Learning (ACTCOLL)

			Your C	ollege	Ex-Large	Colleges	2021 0	Cohort
Item	Variable	Responses	Count	Percent	Count	Percent	Count	Percent
Item 4: In your experiences at this college d	luring the current acade	mic year, about how often have you done each	n of the follo	wing?				
4a. Asked questions in class or contributed to class discussions [ACTCOLL]	CLQUEST	Never	32	2.6	1,861	4.8	8,347	4.2
to class discussions [ACTCOLL]		Sometimes	378	30.4	12,824	33.2	61,292	31.1
		Often	400	32.2	12,233	31.6	64,421	32.7
		Very often	433	34.8	11,743	30.4	62,858	31.9
		Total	1,243	100.0	38,662	100.0	196,919	100.0
4b. Made a class presentation [ACTCOLL]	CLPRESEN	Never	292	23.5	12,848	33.3	65,658	33.4
		Sometimes	508	40.9	14,355	37.2	73,883	37.6
		Often	285	23.0	7,604	19.7	38,357	19.5
		Very often	156	12.6	3,773	9.8	18,650	9.5
		Total	1,241	100.0	38,581	100.0	196,548	100.0
4f. Worked with other students on projects during class [ACTCOLL]	CLASSGRP	Never	206	16.7	9,665	25.2	50,200	25.7
		Sometimes	434	35.0	13,585	35.4	68,444	35.0
		Often	360	29.0	9,796	25.5	49,170	25.1
		Very often	239	19.3	5,347	13.9	27,824	14.2
		Total	1,239	100.0	38,393	100.0	195,637	100.0
4g. Worked with classmates outside of class to prepare class assignments [ACTCOLL]	OCCGRP	Never	429	34.6	17,493	45.5	91,288	46.6
to propere orasis assignments [no rooter]		Sometimes	465	37.5	12,579	32.7	62,510	31.9
		Often	210	17.0	5,478	14.3	27,382	14.0
		Very often	135	10.9	2,883	7.5	14,653	7.5
		Total	1,239	100.0	38,432	100.0	195,832	100.0
4h. Tutored or taught other students (paid or voluntary) [ACTCOLL]	TUTOR	Never	870	70.1	29,821	77.6	151,598	77.4
		Sometimes	248	20.0	5,886	15.3	29,890	15.3
		Often	57	4.6	1,629	4.2	8,806	4.5
		Very often	65	5.2	1,103	2.9	5,522	2.8
		Total	1,241	100.0	38,438	100.0	195,815	100.0
4i. Participated in a community-based project (service-learning activity) as part of	PARTICCBP	Never	897	72.6	30,211	78.6	151,226	77.2
a regular course [ACTCOLL]		Sometimes	225	18.2	5,607	14.6	30,041	15.3
		Often	69	5.6	1,700	4.4	9,448	4.8
		Very often	46	3.7	935	2.4	5,176	2.6
		Total	1,236	100.0	38,454	100.0	195,890	100.0
4q. Discussed ideas from your readings or classes with others outside of class	OOCIDEAS	Never	215	17.3	6,718	17.5	33,172	16.9
(students, family members, co-workers, etc.) [ACTCOLL]		Sometimes	461	37.2	14,140	36.8	72,953	37.2
r.o.oor		Often	326	26.2	10,110	26.3	52,139	26.6
		Very often	240	19.3	7,473	19.4	37,604	19.2
		Total	1,242	100.0	38,441	100.0	195,869	100.0

\* The comparison group and cohort columns on this page EXCLUDE your college.

[Weighted] Student Effort (STUEFF)



\* The comparison group and cohort bars on this page INCLUDE your college.

Comparison Group: Extra-Large Colleges in the 2021 Cohort\*

### [Weighted]

Student Effort (STUEFF)

		Your College	Ex-Large	Colleges	2021 C	ohort
Item	Variable	Mean	Mean	Effect Size**	Mean	Effect Size**
Item 4: In your experiences at this college during the current academic year, at	oout how often have yo	ou done each c	of the following	?		
1 = Never, 2 = Sometimes , 3 = Often , 4 = Very often						
4c. Prepared two or more drafts of a paper or assignment before turning it in [STUEFF]	REWROPAP	2.71	2.52		2.48	0.22**
4d. Worked on a paper or project that required integrating ideas or information from various sources [STUEFF]	INTEGRAT	3.00	2.90		2.86	
4e. Come to class without completing readings or assignments [STUEFF]	CLUNPREP	1.74	1.76		1.72	
Item 6: During the current academic year, how much reading and writing have	you done at this collec	je?				
0 = None , 1 = 1–4 , 2 = 5–10 , 3 = 11–20 , 4 = More than 20		_			_	
6b. Number of books read on your own (not assigned) for personal enjoyment or academic enrichment [STUEFF]	BKREADOWN	1.13	1.02		0.98	
Item 10: About how many hours do you spend in a typical 7-day week doing ear	ch of the following?					
0 = None , 1 = 1–5 , 2 = 6–10 , 3 = 11–20 , 4 = 21–30 , 5 = More than 30						
10a. Preparing for class (studying, reading, writing, rehearsing, doing homework, etc.) [STUEFF]	ACADPR01	2.22	2.18		2.19	
Item 12.1: How often have you used the following services during the current as	cademic year?	1			1	
0 = Never , 1 = 1 time , 2 = 2–4 times , 3 = 5 or more times						
12.1d. Peer or other tutoring [STUEFF]	FREQTUTOR	0.92	0.76		0.67	0.24**
12.1e. Skill labs (writing, math, etc.) [STUEFF]	FREQLAB	0.88	0.73		0.75	
12.1h. Computer lab [STUEFF]	FREQCOMLB	0.58	0.85	-0.23**	0.89	-0.27**

 $\ast$  The comparison group and cohort columns on this page EXCLUDE your college.

\*\* T-test: 2-tailed

Comparison Group: Extra-Large Colleges in the 2021 Cohort\*

#### [Weighted]

Student Effort (STUEFF)

			Your C	ollege	Ex-Large	Colleges	2021 C	ohort
Item	Variable	Responses	Count	Percent	Count	Percent	Count	Percent
Item 4: In your experiences at this college d	uring the current acade	emic year, about how often have you done each	n of the follo	wing?				
4c. Prepared two or more drafts of a paper	REWROPAP	Never	194	15.6	7,827	20.3	41,763	21.3
or assignment before turning it in [STUEFF]		Sometimes	323	26.0	11,154	29.0	58,245	29.7
		Often	374	30.1	11,098	28.8	55,635	28.4
		Very often	352	28.3	8,435	21.9	40,472	20.6
		Total	1,243	100.0	38,514	100.0	196,115	100.0
4d. Worked on a paper or project that required integrating ideas or information	INTEGRAT	Never	90	7.2	3,802	9.9	19,819	10.1
from various sources [STUEFF]		Sometimes	252	20.2	8,762	22.7	48,033	24.5
		Often	465	37.4	13,520	35.1	69,052	35.2
		Very often	436	35.1	12,445	32.3	59,365	30.2
		Total	1,242	100.0	38,529	100.0	196,269	100.0
4e. Come to class without completing readings or assignments [STUEFF]	CLUNPREP	Never	560	45.3	16,165	42.0	87,592	44.7
		Sometimes	499	40.3	17,018	44.2	83,651	42.7
		Often	115	9.3	3,490	9.1	16,227	8.3
		Very often	64	5.2	1,789	4.7	8,568	4.4
		Total	1,239	100.0	38,461	100.0	196,038	100.0
Item 6: During the current academic year, h	ow much reading and	writing have you done at this college?						
6b. Number of books read on your own (not	BKREADOWN	None	297	25.2	11,773	31.6	65,596	34.3
assigned) for personal enjoyment or academic enrichment [STUEFF]		1-4	598	50.8	17,692	47.5	87,239	45.6
		5–10	171	14.5	4,756	12.8	22,906	12.0
		11–20	57	4.8	1,534	4.1	7,880	4.1
		More than 20	55	4.7	1,514	4.1	7,701	4.0
		Total	1,177	100.0	37,269	100.0	191,321	100.0
Item 10: About how many hours do you spe	nd in a typical 7-day w	eek doing each of the following?	-	-	-			
10a. Preparing for class (studying, reading,	ACADPR01	None	9	0.8	445	1.2	2,473	1.3
writing, rehearsing, doing homework, etc.) [STUEFF]		1–5	406	35.9	12,122	33.0	62,930	33.3
		6–10	315	27.9	11,290	30.8	56,614	30.0
		11–20	210	18.6	7,786	21.2	39,652	21.0
		21–30	101	8.9	3,172	8.6	16,796	8.9
		More than 30	88	7.8	1,880	5.1	10,479	5.5
		Total	1,130	100.0	36,695	100.0	188,943	100.0
Item 12.1: How often have you used the follo	owing services during	the current academic year?						
12.1d. Peer or other tutoring [STUEFF]	FREQTUTOR	Never	585	54.1	21,820	61.6	120,346	65.7
		1 time	144	13.4	4,205	11.9	20,193	11.0
		2–4 times	201	18.6	5,392	15.2	24,999	13.7
		5 or more times	150	13.9	4,013	11.3	17,551	9.6
		Total	1,080	100.0	35,430	100.0	183,089	100.0

 $\ast$  The comparison group and cohort columns on this page EXCLUDE your college.

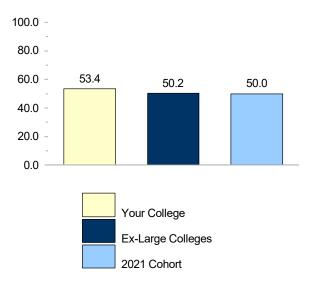
Comparison Group: Extra-Large Colleges in the 2021 Cohort\*

#### [Weighted]

Student Effort (STUEFF)

			Your C	ollege	Ex-Large	Colleges	2021 C	ohort
Item	Variable	Responses	Count	Percent	Count	Percent	Count	Percent
Item 12.1: How often have you used the follo	wing services during t	he current academic year?						
12.1e. Skill labs (writing, math, etc.) [STUEFF]	FREQLAB	Never	624	57.8	22,539	63.7	116,825	63.9
		1 time	117	10.9	3,734	10.5	17,884	9.8
		2–4 times	184	17.1	5,138	14.5	26,036	14.2
		5 or more times	153	14.2	3,989	11.3	22,193	12.1
		Total	1,079	100.0	35,400	100.0	182,939	100.0
12.1h. Computer lab [STUEFF]	FREQCOMLB	Never	788	73.2	21,529	60.8	108,033	59.0
		1 time	57	5.2	3,290	9.3	17,119	9.4
		2–4 times	130	12.0	4,998	14.1	26,998	14.7
		5 or more times	102	9.5	5,612	15.8	30,893	16.9
		Total	1,077	100.0	35,428	100.0	183,043	100.0

[Weighted] Academic Challenge (ACCHALL)



\* The comparison group and cohort bars on this page INCLUDE your college.

Comparison Group: Extra-Large Colleges in the 2021 Cohort\*

#### [Weighted]

Academic Challenge (ACCHALL)

		Your College	Ex-Large	Colleges	2021 C	ohort
ltem	Variable	Mean	Mean	Effect Size**	Mean	Effect Size**
Item 4: In your experiences at this college during the current academic year, ab	out how often have yo	ou done each c	of the following	?		
1 = Never, 2 = Sometimes , 3 = Often , 4 = Very often						
4o. Worked harder than you thought you could to meet an instructor's standards or expectations [ACCHALL]	WORKHARD	2.81	2.67		2.69	
Item 5: During the current academic year, how much has your coursework at the	nis college emphasize	d the following	) mental activi	ties?		
1 = Very little , 2 = Some , 3 = Quite a bit , 4 = Very much						
5b. Analyzing the basic elements of an idea, experience, or theory [ACCHALL]	ANALYZE	3.05	3.01		2.98	
5c. Forming a new idea or understanding from various pieces of information [ACCHALL]	NEWIDEAS	3.04	2.97		2.95	
5d. Making judgements about the value or soundness of information, arguments, or methods [ACCHALL]	EVALUATE	2.81	2.74		2.72	
5e. Applying theories or concepts to practical problems or in new situations [ACCHALL]	APPLYING	2.95	2.84		2.84	
5f. Using information you have read or heard to perform a new skill [ACCHALL]	PERFORM	3.05	2.92		2.94	
Item 6: During the current academic year, how much reading and writing have	you done at this colleg	e?				
0 = None , 1 = 1–4 , 2 = 5–10 , 3 = 11–20 , 4 = More than 20						
6a. Number of assigned textbooks, manuals, books, or packets of course readings [ACCHALL]	ASSIGREAD	1.79	1.87		1.89	
6c. Number of written papers or reports of any length [ACCHALL]	NUMPAPRRPTS	1.86	1.81		1.79	
Item 7						
1 = Extremely easy, 2 = (2), 3 = (3), 4 = (4), 5 = (5), 6 = (6), 7 = Extremely chall	lenging					
7. Mark the response that best represents the extent to which your examinations during the current academic year have challenged you to do your best work at	CHALNGXAM	5.50	5.22	0.23**	5.25	0.21**
Item 9: How much does this college emphasize the following?						
1 = Very little , 2 = Some , 3 = Quite a bit , 4 = Very much						
9a. Encouraging you to spend significant amounts of time studying [ACCHALL]	ENVSCHOL	3.20	3.07		3.07	

 $\ast$  The comparison group and cohort columns on this page EXCLUDE your college.

\*\* T-test: 2-tailed

**2021 Benchmark Frequency Distributions - Main Survey** Comparison Group: Extra-Large Colleges in the 2021 Cohort\*

#### [Weighted]

Academic Challenge (ACCHALL)

			Your C	ollege	Ex-Large	Colleges	2021 C	ohort
ltem	Variable	Responses	Count	Percent	Count	Percent	Count	Percent
Item 4: In your experiences at this college du	uring the current acade	emic year, about how often have you done each	n of the follo	wing?				
4o. Worked harder than you thought you	WORKHARD	Never	107	8.7	3,782	9.8	17,929	9.2
could to meet an instructor's standards or expectations [ACCHALL]		Sometimes	369	29.8	13,449	35.0	68,550	35.0
		Often	412	33.3	12,832	33.4	66,485	33.9
		Very often	349	28.2	8,363	21.8	42,907	21.9
		Total	1,238	100.0	38,425	100.0	195,871	100.0
Item 5: During the current academic year, he	ow much has your co	ursework at this college emphasized the followi	ing mental a	ctivities?				
5b. Analyzing the basic elements of an idea,	ANALYZE	Very little	70	5.9	1,574	4.2	8,113	4.2
experience, or theory [ACCHALL]		Some	211	17.8	8,327	22.2	45,712	23.8
		Quite a bit	492	41.7	15,758	42.0	81,063	42.1
		Very much	408	34.5	11,901	31.7	57,539	29.9
		Total	1,181	100.0	37,560	100.0	192,427	100.0
5c. Forming a new idea or understanding	NEWIDEAS	Very little	77	6.6	1,980	5.3	9,979	5.2
from various pieces of information [ACCHALL]		Some	242	20.6	8,983	24.0	47,532	24.8
		Quite a bit	417	35.4	14,841	39.6	76,932	40.1
		Very much	441	37.4	11,653	31.1	57,513	30.0
		Total	1,176	100.0	37,458	100.0	191,956	100.0
5d. Making judgements about the value or	EVALUATE	Very little	133	11.2	3,971	10.6	21,004	10.9
soundness of information, arguments, or methods [ACCHALL]	rmation, arguments, or	Some	303	25.7	11,032	29.4	58,214	30.3
		Quite a bit	404	34.3	13,166	35.1	67,336	35.0
		Very much	340	28.8	9,314	24.8	45,618	23.7
		Total	1,180	100.0	37,483	100.0	192,173	100.0
5e. Applying theories or concepts to practical problems or in new situations	APPLYING	Very little	87	7.4	3,135	8.4	15,666	8.1
[ACCHALL]		Some	287	24.3	10,300	27.4	53,202	27.7
		Quite a bit	407	34.5	13,376	35.6	68,855	35.8
		Very much	398	33.8	10,724	28.6	54,622	28.4
		Total	1,179	100.0	37,534	100.0	192,345	100.0
5f. Using information you have read or heard to perform a new skill [ACCHALL]	PERFORM	Very little	74	6.3	2,996	8.0	14,166	7.4
		Some	264	22.4	9,388	25.0	47,238	24.5
		Quite a bit	374	31.7	12,917	34.4	66,944	34.7
		Very much	468	39.6	12,295	32.7	64,353	33.4
		Total	1,181	100.0	37,598	100.0	192,701	100.0
Item 6: During the current academic year, he	ow much reading and	writing have you done at this college?						
6a. Number of assigned textbooks, manuals,	ASSIGREAD	None	36	3.1	1,093	2.9	5,537	2.9
books, or packets of course readings [ACCHALL]		1-4	580	49.3	16,874	45.3	84,538	44.2
		5–10	282	23.9	9,496	25.5	50,457	26.4
		11–20	154	13.1	5,324	14.3	26,119	13.7
		More than 20	125	10.6	4,472	12.0	24,552	12.8
		Total	1,177	100.0	37,259	100.0	191,203	100.0

 $\ast$  The comparison group and cohort columns on this page EXCLUDE your college.

**2021 Benchmark Frequency Distributions - Main Survey** Comparison Group: Extra-Large Colleges in the 2021 Cohort\*

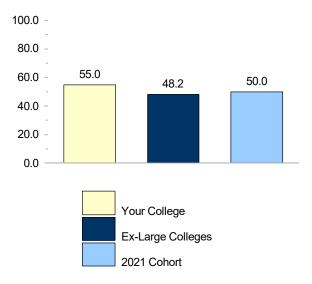
[Weighted]

Academic Challenge (ACCHALL)

			Your C	ollege	Ex-Large	Colleges	2021 C	ohort
Item	Variable	Responses	Count	Percent	Count	Percent	Count	Percent
Item 6: During the current academic year, h	ow much reading and	writing have you done at this college?						
6c. Number of written papers or reports of	NUMPAPRRPTS	None	87	7.4	3,913	10.5	21,578	11.3
any length [ACCHALL]		1–4	407	34.6	12,270	32.9	64,353	33.6
		5–10	379	32.2	11,627	31.2	57,169	29.9
		11–20	187	15.9	5,937	15.9	30,068	15.7
		More than 20	116	9.8	3,526	9.5	18,157	9.5
		Total	1,177	100.0	37,274	100.0	191,326	100.0
Item 7								
7. Mark the response that best represents	CHALNGXAM	Extremely easy	3	0.2	267	0.7	1,385	0.7
the extent to which your examinations during the current academic year have challenged you to do your best work at this college		(2)	13	1.1	559	1.5	2,845	1.5
[ACCHALL]		(3)	24	2.0	1,533	4.2	7,561	4.0
		(4)	168	14.2	7,095	19.4	35,440	18.9
		(5)	360	30.5	11,913	32.6	59,966	32.0
		(6)	369	31.2	9,491	25.9	48,917	26.1
		Extremely challenging	245	20.7	5,740	15.7	31,404	16.7
		Total	1,182	100.0	36,599	100.0	187,518	100.0
Item 9: How much does this college emphase	size the following?							
9a. Encouraging you to spend significant	ENVSCHOL	Very little	32	2.8	1,409	3.8	7,030	3.7
amounts of time studying [ACCHALL]		Some	196	17.1	7,500	20.3	39,337	20.7
		Quite a bit	432	37.8	15,061	40.8	77,108	40.6
		Very much	484	42.3	12,941	35.1	66,289	34.9
		Total	1,143	100.0	36,911	100.0	189,764	100.0

\* The comparison group and cohort columns on this page EXCLUDE your college.

[Weighted] Student-Faculty Interaction (STUFAC)



\* The comparison group and cohort bars on this page INCLUDE your college.

Comparison Group: Extra-Large Colleges in the 2021 Cohort\*

#### [Weighted]

Student-Faculty Interaction (STUFAC)

		Your College	Ex-Large Colleges		2021 C	ohort
ltem	Variable	Mean	Mean	Effect Size**	Mean	Effect Size**
Item 4: In your experiences at this college during the current academic year, ab	out how often have yo	ou done each c	f the following	?		
1 = Never, 2 = Sometimes , 3 = Often , 4 = Very often						
4j. Used e-mail to communicate with an instructor [STUFAC]	EMAIL	3.37	3.09	0.32**	3.14	0.26**
4k. Discussed grades or assignments with an instructor [STUFAC]	FACGRADE	2.70	2.56		2.63	
4I. Talked about career plans with an instructor or advisor [STUFAC]	FACPLANS	2.26	2.11		2.19	
4m. Discussed ideas from your readings or classes with instructors outside of class [STUFAC]	FACIDEAS	1.95	1.74	0.23**	1.78	
4n. Received prompt feedback (written or oral) from instructors on your performance [STUFAC]	FACFEED	2.92	2.87		2.88	
4p. Worked with instructors on activities other than coursework [STUFAC]	FACOTH	1.61	1.44	0.23**	1.48	

 $\ast$  The comparison group and cohort columns on this page EXCLUDE your college.

\*\* T-test: 2-tailed

Comparison Group: Extra-Large Colleges in the 2021 Cohort\*

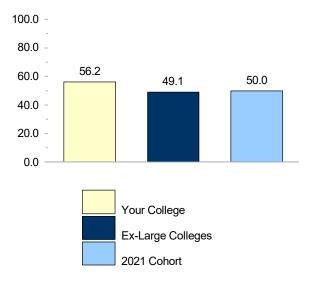
[Weighted]

Student-Faculty Interaction (STUFAC)

			Your C	ollege	Ex-Large	Colleges	2021 C	ohort
Item	Variable	Responses	Count	Percent	Count	Percent	Count	Percent
Item 4: In your experiences at this college du	ring the current acade	emic year, about how often have you done each	n of the follo	wing?				
4j. Used e-mail to communicate with an instructor [STUFAC]	EMAIL	Never	17	1.3	1,273	3.3	6,320	3.2
		Sometimes	180	14.5	9,659	25.1	44,501	22.7
		Often	368	29.7	11,792	30.7	59,897	30.6
		Very often	674	54.4	15,719	40.9	85,152	43.5
		Total	1,238	100.0	38,443	100.0	195,869	100.0
4k. Discussed grades or assignments with an instructor [STUFAC]	FACGRADE	Never	119	9.6	4,827	12.5	21,053	10.7
		Sometimes	451	36.4	15,281	39.7	75,952	38.7
		Often	350	28.2	10,408	27.0	54,500	27.8
		Very often	320	25.8	7,962	20.7	44,555	22.7
		Total	1,241	100.0	38,477	100.0	196,060	100.0
4I. Talked about career plans with an instructor or advisor [STUFAC]	FACPLANS	Never	273	22.0	11,288	29.4	51,296	26.2
		Sometimes	547	44.2	15,812	41.2	80,984	41.4
		Often	238	19.2	6,953	18.1	38,633	19.7
		Very often	180	14.5	4,348	11.3	24,811	12.7
		Total	1,237	100.0	38,402	100.0	195,724	100.0
4m. Discussed ideas from your readings or classes with instructors outside of class	FACIDEAS	Never	474	38.3	19,213	50.1	92,774	47.5
[STUFAC]		Sometimes	480	38.8	12,328	32.2	66,195	33.9
		Often	159	12.8	4,271	11.1	23,115	11.8
		Very often	126	10.1	2,528	6.6	13,224	6.8
		Total	1,238	100.0	38,340	100.0	195,308	100.0
4n. Received prompt feedback (written or oral) from instructors on your performance	FACFEED	Never	71	5.7	2,401	6.3	11,886	6.1
[STUFAC]		Sometimes	329	26.6	10,872	28.3	55,105	28.2
		Often	462	37.3	14,262	37.2	73,984	37.8
		Very often	377	30.4	10,847	28.3	54,744	28.0
		Total	1,239	100.0	38,383	100.0	195,719	100.0
4p. Worked with instructors on activities other than coursework [STUFAC]	FACOTH	Never	744	60.1	26,825	70.1	131,538	67.5
		Sometimes	300	24.2	7,408	19.4	41,247	21.2
		Often	121	9.8	2,668	7.0	14,443	7.4
		Very often	73	5.9	1,351	3.5	7,599	3.9
		Total	1,238	100.0	38,252	100.0	194,828	100.0

 $\ast$  The comparison group and cohort columns on this page EXCLUDE your college.

[Weighted] Support for Learners (SUPPORT)



\* The comparison group and cohort bars on this page INCLUDE your college.

Comparison Group: Extra-Large Colleges in the 2021 Cohort\*

#### [Weighted]

Support for Learners (SUPPORT)

		Your College	Ex-Large	Colleges	2021 C	ohort
Item	Variable	Mean	Mean	Effect Size**	Mean	Effect Size**
Item 9: How much does this college emphasize the following?						
1 = Very little , 2 = Some , 3 = Quite a bit , 4 = Very much						
9b. Providing the support you need to help you succeed at this college [SUPPORT]	ENVSUPRT	3.25	3.10		3.11	
9c. Encouraging contact among students from different economic, social, and racial or ethnic backgrounds [SUPPORT]	ENVDIVRS	2.92	2.72		2.69	0.22**
9d. Helping you cope with your non-academic responsibilities (work, family, etc.) [SUPPORT]	ENVNACAD	2.35	2.17		2.18	
9e. Providing the support you need to thrive socially [SUPPORT]	ENVSOCAL	2.47	2.30		2.33	
9f. Providing the financial support you need to afford your education [SUPPORT]	FINSUPP	2.71	2.61		2.67	
Item 12.1: How often have you used the following services during the current ac	ademic year?					
0 = Never , 1 = 1 time , 2 = 2–4 times , 3 = 5 or more times						
12.1a. Academic advising/planning [SUPPORT]	FREQACAD	1.67	1.54		1.57	
12.1b. Career counseling [SUPPORT]	FREQCACOU	0.95	0.64	0.34**	0.61	0.38**

 $\ast$  The comparison group and cohort columns on this page EXCLUDE your college.

\*\* T-test: 2-tailed

**2021 Benchmark Frequency Distributions - Main Survey** Comparison Group: Extra-Large Colleges in the 2021 Cohort\*

[Weighted]

Support for Learners (SUPPORT)

			Your College		Ex-Large Colleges		2021 Cohort	
Item	Variable	Responses	Count	Percent	Count	Percent	Count	Percent
Item 9: How much does this college empha	size the following?							
9b. Providing the support you need to help you succeed at this college [SUPPORT]	ENVSUPRT	Very little	28	2.4	1,701	4.6	8,252	4.4
		Some	195	17.1	7,158	19.4	36,159	19.1
		Quite a bit	389	34.0	13,605	36.9	71,086	37.5
		Very much	531	46.5	14,407	39.1	74,082	39.1
		Total	1,143	100.0	36,871	100.0	189,579	100.0
9c. Encouraging contact among students from different economic, social, and racial or ethnic backgrounds [SUPPORT]	ENVDIVRS	Very little	110	9.6	5,423	14.7	28,131	14.9
		Some	276	24.2	9,985	27.1	52,709	27.9
		Quite a bit	349	30.5	11,003	29.9	57,169	30.2
		Very much	408	35.7	10,397	28.2	51,163	27.0
		Total	1,143	100.0	36,807	100.0	189,172	100.0
9d. Helping you cope with your non-academic responsibilities (work, family, etc.) [SUPPORT]	ENVNACAD	Very little	304	26.6	12,063	32.8	60,162	31.8
		Some	354	31.0	11,836	32.2	61,906	32.7
		Quite a bit	263	23.0	7,515	20.4	39,289	20.8
		Very much	221	19.4	5,342	14.5	27,741	14.7
		Total	1,141	100.0	36,756	100.0	189,097	100.0
9e. Providing the support you need to thrive socially [SUPPORT]	ENVSOCAL	Very little	227	19.9	9,513	25.9	45,453	24.0
		Some	395	34.6	12,789	34.8	66,437	35.1
		Quite a bit	272	23.8	8,456	23.0	45,506	24.1
		Very much	247	21.7	6,003	16.3	31,636	16.7
		Total	1,141	100.0	36,761	100.0	189,032	100.0
9f. Providing the financial support you need to afford your education [SUPPORT]	FINSUPP	Very little	192	16.8	7,418	20.2	34,551	18.3
		Some	311	27.3	9,699	26.4	49,142	26.0
		Quite a bit	273	23.9	9,260	25.2	50,225	26.6
		Very much	365	32.0	10,371	28.2	55,129	29.2
		Total	1,140	100.0	36,748	100.0	189,048	100.0
Item 12.1: How often have you used the follo	owing services during	the current academic year?						
12.1a. Academic advising/planning [SUPPORT]	FREQACAD	Never	170	15.7	6,428	18.0	32,889	17.8
		1 time	234	21.7	8,610	24.1	41,700	22.6
		2–4 times	462	42.8	15,510	43.5	81,886	44.4
		5 or more times	214	19.8	5,135	14.4	27,811	15.1
		Total	1,081	100.0	35,683	100.0	184,286	100.0
12.1b. Career counseling [SUPPORT]	FREQCACOU	Never	504	46.7	21,776	61.3	116,505	63.4
		1 time	226	20.9	6,374	17.9	30,756	16.7
		2–4 times	253	23.4	5,818	16.4	28,786	15.7
		5 or more times	98	9.1	1,575	4.4	7,730	4.2
		Total	1,080	100.0	35,543	100.0	183,776	100.0

\* The comparison group and cohort columns on this page EXCLUDE your college.