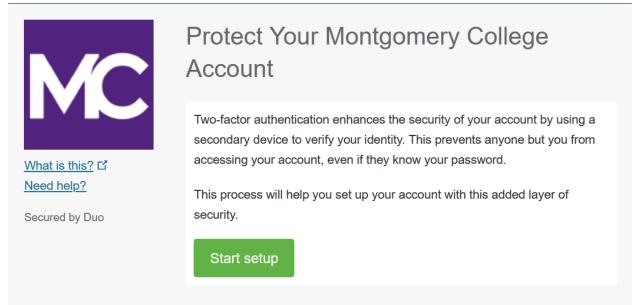


- 2. Log in using your MyMCID (username) and password.
 - If you do not know your MyMCID (username), click on "<u>Find Your MyMC</u> <u>ID</u>". You will need your M#. To get your M# call 240-567-5188
 - If you do not know your password, click on "<u>Password Reset</u>". You will need your username and M#.

nter vour MvMC	ID and Password	

 Set up your 2-Factor- Authentication DUO MOBILE PUSH by following the steps prompted on your computer. Note: you will have to download the DUO Mobile App on your mobile device to continue. If you need additional support with this step, call the IT Help Desk 240-567-7222.



Once you successfully log in, click on Pay My Bill / Manage Account
 * Some devices may require you to click on the main menu Main Menu option to view all the menu icons.



Click on Pay My Bill	Paying Your Bill			
	Pay My Bill Tuition Installment Payment Methods			
	Plan Plan			

6. You will be re-directed to another window to make a payment. **Click on Make Payment** in green.

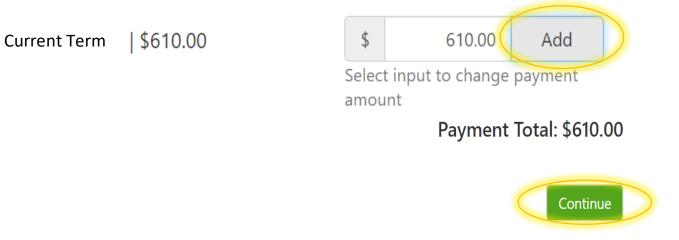


Student Account	ID: xxxxx6203
Balance	\$610.00
	ctivity Enroll in Payment Plan Make Payment

7. Click on the "Add" button and click on **Continue**.

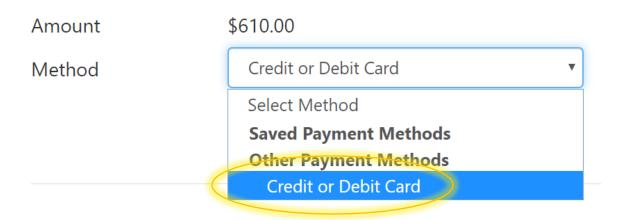
Pay By Term

Select 'Add' to add input amount or enter different amount by selecting input.



5.

8. Click on method, select "Credit or Debit Card" then click continue.





9. Fill out your credit card number and click continue.

Account Information



Back Cancel Continue

10. Fill out the rest of the credit card required fields and click continue.

S - Amount		Method	Confirmation	Receipt	
Amount Method	\$610.00 Credit or Debit Car	ď	~		
Account Inform	mation		Option to Save		
* Indicates required fi *Card account number *Name on card:		xxxx7906	 Save this payment method f Save payment method as: (example My CreditCard) 		
*Card expiration date:	02	~ 2022 ~			
*Card Verification Valu					
Card Verification The card verification value is	s an extra 3 or 4 digit number	printed on your credit card.		Back Cance Continue	

Submit your payment and please print your receipt for your use.

If you have any questions or need additional assistance please call: 240-567-5188

USE YOUR MYMC ACCOUNT:

Now that you are able to log into MyMC to register and pay, please note these other available tools in your MyMC account.

By clicking on "My Classes" on the top menu option, you can:

- View your class schedule and find the instructors name and email.
 Click on the envelope icon to send an email to your instructor.
- View the booklists to see if textbooks are required.
 Use your M# and select the term to see a list of required books.
- Add or drop courses (before the start date).
 To drop courses after the start date, fill out and submit a <u>WDCE Drop Form</u>.







View Booklists